



Recordati, established in 1926, is a European pharmaceutical group, listed on the Italian Stock Exchange (Reuters RECI.MI, Bloomberg REC IM, ISIN IT 0003828271), dedicated to the research, development, manufacturing and marketing of pharmaceuticals and pharmaceutical chemicals, with headquarters in Milan, Italy and operations in the main European countries.

MANAGEMENT REVIEW

HIGHLIGHTS

REVENUE

€ (thousands)	First quarter 2010	%	First quarter 2009	%	Change 2010/2009	%
Pharmaceuticals	179,627	96.6	176,804	96.3	2,823	1.6
Pharmaceutical chemicals	6,229	3.4	6,883	3.7	(654)	(9.5)
TOTAL REVENUE	185,856	100.0	183,687	100.0	2,169	1.2
Italy	56,437	30.4	55,522	30.2	915	1.6
International	129,419	69.6	128,165	69.8	1,254	1.0

KEY CONSOLIDATED DATA

€ (thousands)	First quarter 2010	% of revenue	First quarter 2009	% of revenue	Change 2010/2009	%
Revenue	185,856	100.0	183,687	100.0	2,169	1.2
EBITDA ⁽¹⁾	49,710	26.7	48,219	26.3	1,491	3.1
Operating income	43,075	23.2	40,635	22.1	2,440	6.0
Net income	29,974	16.1	27,619	15.0	2,355	8.5

⁽¹⁾ Earnings before interest, taxes, depreciation and amortization.

€ (thousands)	31 March 2010	31 December 2009	Change 2010/2009	%
Net financial position ⁽²⁾	(2,557)	(19,743)	17,186	(87.0)
Shareholders' equity	542,016	508,979	33,037	6.5

⁽²⁾ Short-term financial investments, cash and cash equivalents, net of bank overdrafts and loans which include the measurement at fair value of hedging derivatives (fair value hedge).

Consolidated revenue in the first quarter of 2010 is € 185.9 million, an increase of 1.2% over the same period of the preceding year. Pharmaceutical sales are € 179.6 million, an increase of 1.6% despite the expiry in January of the composition of matter patent covering lercanidipine in the main European countries. Pharmaceutical chemicals sales are € 6.2 million, down by 9.5%.

Operating income, at 23.2% of sales, is \leqslant 43.1 million, an increase of 6.0% over the same period of the preceding

year. R&D expenses grow by 7.4% reaching 8.8% of sales. Net income is € 30.0 million, an increase of 8.5%, higher than that recorded by operating income thanks to lower financial expenses.

Net financial position at 31 March 2010 records net debt of € 2.6 million, a reduction of € 17.2 million as compared to 31 December 2009. Shareholders' equity increased to € 542.0 million.

COMPANY DEVELOPMENT NEWS

At the end of January Recordati was granted Marketing Authorization by the European Commission for the medicinal products Urorec® and Silodyx™ 4 mg, 8 mg, hard capsules, intended for treatment of the signs and symptoms of benign prostatic hyperplasia (BPH). Following national postauthorization procedures, as relevant, product launch could begin as from September 2010. Benign prostatic hyperplasia (BPH, enlargement of the prostate) is characterized by urination difficulties such as weak urine stream, increased frequency and urgency, nocturia. The prevalence of this condition is increasing due to the progressive ageing of the male population. BPH is frequently observed in men over fifty, and its symptoms significantly reduce quality of life. The compound was originally developed by Kissei Pharmaceutical Co. Ltd. in Japan and was obtained under license by Recordati for the whole of Europe (45 countries) and for a further 18 countries in the Middle East and Africa. Recordati also has the right to appoint co-marketers where deemed appropriate. Development of the drug was conducted by Recordati for its territories, by Watson Pharmaceuticals in North America and by Kissei Pharmaceutical Co. Ltd. for the rest of the world. Silodosin is already available in North America, in Japan and other countries in Asia.

Also in January an agreement was finalized with Novartis for the acquisition in Greece and in other European countries of Lopresor® (metoprololo), a well known selective beta blocker for the treatment of different cardiovascular disorders, in particular hypertension and angina pectoris. Under the agreement Recordati acquires the product's marketing authorizations and know-how including manufacturing rights and a free unlimited license for the use of the brand Lopresor®. 2009 sales of Lopresor® (metoprolol) were overall around € 4 million in the countries covered by the agreement, most of which were generated in Greece.

In March Recordati received approval by the Food and Drug Administration (FDA) in the U.S. of the NDA submitted by Orphan Europe for the use of Carbaglu® (carglumic acid) in pediatric and adult patients for the treatment of acute hyperammonaemia due to the deficiency of the hepatic enzyme N-acetyl glutamate synthase (NAGS deficiency) and as maintenance therapy for chronic hyperammonaemia due to NAGS deficiency. NAGS deficiency, a very rare disease involving extremely high plasma levels of ammonia, which leads to permanent and irreversible damage of the central nervous system, is a lifelong serious life-threatening clinical condition. The symptoms start shortly after birth and develop rapidly. Timely diagnosis and prompt effective treatment are essential to prevent patients from permanent neurological damage. Carbaglu® is the only specific treatment of hyperammonaemia due to NAGS deficiency. Carbaglu® does not only save patients' lives, but also assures a good quality of life for patients on a continuous treatment.

Also during March a license agreement was signed with Lee's Pharmaceutical Holding Ltd for the sales and marketing of Zanidip® (lercanidipine) in the People's Republic of China.

REVIEW OF OPERATIONS

The breakdown of the first quarter 2010 sales is as follows:

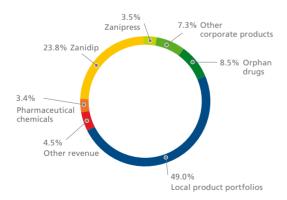
€ (thousands)	First quarter 2010	First quarter 2009	Change 2010/2009	%
Italy	55,583	54,850	733	1.3
France	36,908	38,074	(1,166)	(3.1)
Germany	15,494	14,653	841	5.7
Portugal	8,112	11,072	(2,960)	(26.7)
Spain	6,908	7,405	(497)	(6.7)
United Kingdom	2,475	3,520	(1,045)	(29.7)
Other Western European countries	4,289	3,705	584	15.8
Russia, Turkey, Czech Rep., other C.E.E. countries	14,621	12,283	2,338	19.0
Other international sales	35,237	31,242	3,995	12.8
Total pharmaceutical sales	179,627	176,804	2,823	1.6
Pharmaceutical chemicals sales	6,229	6,883	(654)	(9.5)
TOTAL SALES	185,856	183,687	2,169	1.2

Both years include sales as well as income from up-front payments, royalties and miscellaneous items.

Pharmaceutical sales are € 179.6 million, up 1.6% despite the expiry in January of the composition of matter patent covering lercanidipine in the main European countries. International

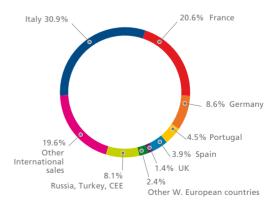
pharmaceutical sales grow by 1.7% and those in Italy are up by 1.3%. Pharmaceutical chemicals sales are € 6.2 million, down by 9.5%, and now represent 3.4% of total revenues.

SALES BY BUSINESS:



On 21 January 2010 the composition of matter patent covering lercanidipine expired in the main European countries. Therefore, competing generic versions manufactured by other

PHARMACEUTICAL SALES:



producers can be marketed alongside the original Zanidip® and the other brands under which Recordati's lercanidipine based products are sold.

Our lercanidipine based products are sold directly to the market by our own marketing organizations in the five main European markets as well as in Ireland, Greece, Portugal and Turkey. In the other markets they are sold by licensees, and in some of the aforementioned ones co-marketing agreements are in place.

€ (thousands)	First quarter 2010	First quarter 2009	Change 2010/2009	%
Direct sales	26,571	32,758	(6,187)	(18.9)
Sales to licensees	17,662	18,471	(809)	(4.4)
Total lercanidipine sales	44,233	51,229	(6,996)	(13.7)

In Italy sales of Zanedip® and Lercadip® are down by 23.2% due to the price reduction in place as from mid February following the market entry of generic versions of lercanidipine. In France Zanidip® sales are down by 24.0% due mainly to lower sales volumes as a result of generic competition. Direct sales in the other European countries have suffered an overall reduction of 6.1% while sales to licensees, which represent 39.9% of total lercanidipine sales, are down by 4.4%.

Zanipress® is a new specialty also indicated for the treatment of hypertension developed by Recordati which consists of a fixed combination of lercanidipine with enalapril, a well known drug belonging to the angiotensin conversion enzyme inhibitor class (ACE inhibitor). This product is sold directly by Recordati and /or by its licensees in Australia, Belgium, Denmark, Finland, France, Germany, Greece, Ireland, Israel, Lebanon, Norway, the Netherlands, Portugal, South Africa and Spain and further launches are planned during 2010.

€ (thousands)	First quarter 2010	First quarter 2009	Change 2010/2009	%
Direct sales	4,247	1,385	2,862	206.6
Sales to licensees	2,178	1,669	509	30.5
Total lercanidipine+enalapril sales	6,425	3,054	3,371	110.4

In the first quarter 2010 sales of other corporate products which comprise Lomexin® (fenticonazole), Urispas® (flavoxate), Kentera® (oxybutynin transdermal patch), TransAct® LAT (flurbiprofen transdermal patch), rupatadine (Alergoliber®, Rupafin® e Wystamm®), and frovatriptan (Isimig® e Pitunal®) totaled € 13.5 million, up 78.0% mainly due the growth of Lomexin® (fenticonazole) sales, the acquisition of the marketing rights to TransAct® LAT and the launch of Wystamm® (rupatadine) in France as well as the growth of rupatadine based products in other markets.

Our specialties indicated for the treatment of rare and orphan diseases are handled by Orphan Europe that markets them directly all over Europe, in Turkey and in the Middle East and through partners in other parts of the world. Sales of these products in the first quarter 2010 total € 15.7 million, an increase of 31.6%, with all products performing well.

Sales of pharmaceuticals in Italy are up by 1.3% as compared to the first quarter of the preceding year. Among the main drivers we underline the growth of Entact® (escitalopram), indicated for the treatment of depression, of the analgesic Tora-Dol® (ketorolac tromethamine) and of Rextat® and Lovinacor®,

lovastatin based anti-cholesterol treatments. In addition, the marketing of TransAct® LAT (flurbiprofen transdermal patch) started as from the second half 2009. The specialties for the treatment of rare diseases also grew significantly.

Pharmaceutical sales in France are down by 3.1% due to the sales decrease of Zanidip® (lercanidipine) which was partly offset by the sales of Zanextra® (lercanidipine+enalapril), launched in the second quarter 2009, and by the sales of our own generic version of lercanidipine. Sales of methadone and of the specialties for the treatment of rare diseases are growing. Furthermore, Wystamm® (rupatadine), a systemic antihistamine, was successfully launched in January.

In Germany sales are up 5.7% mainly thanks to the growth of Zanipress® (lercanidipine+enalapril), of Claversal® (mesalazine), of Mirfulan® (zinc oxide based skin healing ointment), of Rupafin® (rupatadine) and of Ortoton® (metocarbamol).

Sales in Portugal by our subsidiaries are down 26.7% mainly due to the completion of a plan to reduce stocks in some distribution channels.

In Spain sales are down by 6.7% mainly due to the reduction of Zanidip® (lercanidipine) sales. The corporate products Zanipress® (lercanidipine+enalapril) and Alergoliber® (rupatadine) are performing well.

Sales in the United Kingdom are down 29.7% due exclusively to the drop in Zanidip® (lercanidipine) sales. The specialties for the treatment of rare diseases record significant growth.

Sales in other countries in Western Europe comprise sales of products for the treatment of rare diseases in a number of countries, sales in Ireland generated by Recordati Ireland and sales in Greece generated by Recordati Hellas Pharmaceuticals

Revenue generated in Russia and in the other countries within the Commonwealth of Independent States (C.I.S.) is \leqslant 4.6 million slightly down compared with the same period of the

preceding year. Sales in Turkey recorded by Yeni Recordati are € 6.2 million, up 47.2%, and include sales of Lercadip® (lercanidipine), Urispas® (flavoxate) and Gyno-Lomexin® (fenticonazole) which were previously marketed by licensees and are now sold directly by our subsidiary as from July 2009. Sales generated by Herbacos Recordati in the Czech and Slovak Republics are € 2.9 million, an increase of 3.8% compared to the same period of the preceding year. Sales in these countries of our treatments for rare diseases are growing significantly.

Other international sales comprise the sales to and other revenues from our licensees for our original drugs as well as Bouchara Recordati's export sales. The 12.8% increase recorded in the first quarter is due mainly to the growth in sales and other revenue generated by our licensing-out business which includes that related to products for the treatment of rare diseases.

FINANCIAL REVIEW

INCOME STATEMENT

The following table shows the profit and loss accounts, including their expression as a percent of sales and change versus the first quarter of 2009:

€ (thousands)	First quarter 2010	% of revenue	First quarter 2009	% of revenue	Change 2010/2009	%
Revenue	185,856	100.0	183,687	100.0	2,169	1.2
Cost of sales	(59,699)	(32.1)	(60,158)	(32.8)	459	(0.8)
Gross profit	126,157	67.9	123,529	67.2	2,628	2.1
Selling expenses	(55,323)	(29.8)	(54,857)	(29.9)	(466)	0.8
R&D expenses	(16,428)	(8.8)	(15,300)	(8.3)	(1,128)	7.4
G&A expenses	(10,433)	(5.6)	(10,918)	(5.9)	485	(4.4)
Other income (expense), net	(898)	(0.5)	(1,819)	(1.0)	921	(50.6)
Operating income	43,075	23.2	40,635	22.1	2,440	6.0
Financial income (expense), net	(780)	(0.4)	(1,451)	(0.8)	671	(46.2)
Pretax income	42,295	22.8	39,184	21.3	3,111	7.9
Provision for income taxes	(12,321)	(6.6)	(11,565)	(6.3)	(756)	6.5
Net income	29,974	16.1	27,619	15.0	2,355	8.5
Attributable to:				_		
Equity holders of the parent	29,974	16.1	27,618	15.0	2,356	8.5
Minority interests	0	0.0	1	0.0	(1)	(100.0)

Revenue for the quarter is € 185.9 million, an increase of € 2.2 million over the first quarter 2009. A detailed analysis can be found in the preceding "Review of Operations".

Gross profit is € 126.2 million with a margin of 67.9% on sales, a slight improvement over that of the first quarter 2009.

Selling expenses increase slightly over the same period of the preceding year but decrease as a percent of sales. R&D expenses, at € 16.4 million, increase by 7.4% over those of the preceding year. G&A expenses decrease by 4.4%.

Other expenses net of other income are € 0.9 million and refer

mostly to the pay-back due to AIFA (the Italian medicines agency) in substitution for the 5% price reduction on selected products.

Net financial charges are € 0.8 million (€ 1.5 million in the same period of 2009), down due to lower interest rates and to the reduction of bank overdrafts and short-term loans.

The effective tax rate during the period is 29.1%, in line with the same period of the preceding year.

Net income is € 30.0 million, an increase of 8.5% over the same period of the preceding year. The growth is higher than that recorded by operating income thanks to lower financial charges.

FINANCIAL POSITION

The net financial position is set out in the following table:

€ (thousands)	31 March 2010	31 December 2009	Change 2010/2009	%
Cash and short-term financial investments	87,633	93,775	(6,142)	(6.5)
Bank overdrafts and short-term loans	(6,304)	(28,852)	22,548	(78.2)
Loans – due within one year	(1,816)	(2,419)	603	(24.9)
Net liquid assets	79,513	62,504	17,009	27.2
Loans — due after one year ⁽¹⁾	(82,070)	(82,247)	177	(0.2)
Net financial position	(2,557)	(19,743)	17,186	(87.0)

(1) Includes change in fair value (fair value hedge).

At 31 March 2010 net debt is reduced by € 17.2 million compared to that at 31 December 2009 thanks to the cash generated during the period. In January an amount of

€ 14.0 million was paid to Novartis for the acquisition of the beta blocker Lopresor® (metoprolol) in Greece and in other European countries.

RELATED PARTY TRANSACTIONS

The balance sheet accounts as at 31 March 2010 include current liabilities of \in 0.4 million and non-current liabilities of \in 0.7 million due to Mr. William Gunnarsson, a member of the Board of Directors of Recordati S.p.A., connected with the acquisition of the Orphan Europe group of companies.

Tax liabilities include an estimated net tax amount of € 2.5 million, computed by the parent company based on estimated

taxable income, payable to the controlling company Fimei S.p.A. consequent to the participation in a tax consolidation grouping under tax laws in Italy.

Except for the above, to our knowledge, no transactions or contracts have been entered into with related parties that can be considered significant, in value or conditions, or which could in any way materially affect the accounts.

SUBSEQUENT EVENTS AND BUSINESS OUTLOOK

In April Recordati signed a license agreement with Esteve, a leading pharmaceutical company in the Spanish market, for the marketing and sales in Spain of pitavastatin. Pitavastatin is a novel "statin" for the treatment of hypercholesterolemia. Esteve will co-market the product together with Recordati España, the Spanish subsidiary of the Recordati group. The drug is currently being evaluated by the UK Medicines and Healthcare products Regulatory Agency (MHRA), and is expected to be approved in Europe in the second half of 2010.

The group's business performance was in line with expectations during April. For the full year 2010 we expect to achieve revenues in excess of € 700 million, operating income in excess of € 140 million and net income in excess of € 95 million.

Milan, 6 May 2010

Giovanni Recordati
Chairman and Chief Executive Officer

CONSOLIDATED FINANCIAL STATEMENTS

RECORDATI S.P.A AND SUBSIDIARIES CONSOLIDATED FINANCIAL STATEMENTS AT AND FOR THE PERIOD ENDED 31 MARCH 2010

The consolidated financial statements are presented in accordance with the International Accounting Standards (IAS) and the International Financial reporting Standards (IFRS) issued or revised by the International Accounting Standards Board (IASB), and in compliance with the European Union's guidelines on the preparation of consolidated financial statements, and were prepared in accordance with the IAS 34 requirements for interim reporting

RECORDATI S.P.A. AND SUBSIDIARIES CONSOLIDATED INCOME STATEMENT FOR THE PERIOD ENDED 31 MARCH 2010

INCOME STATEMENT

€ (thousands)	First quarter 2010	First quarter 2009
Revenue	185,856	183,687
Cost of sales	(59,699)	(60,158)
Gross profit	126,157	123,529
Selling expenses	(55,323)	(54,857)
R&D expenses	(16,428)	(15,300)
G&A expenses	(10,433)	(10,918)
Other income (expense), net	(898)	(1,819)
Operating income	43,075	40,635
Financial income (expense), net	(780)	(1,451)
Pretax income	42,295	39,184
Provision for income taxes	(12.321)	(11,565)
Net income	29,974	27,619
Attributable to:		
Equity holders of the parent	29,974	27,618
Minority interests	0	1
Earnings per share		
Basic	€ 0.152	€ 0.140
Diluted	€ 0.144	€ 0.136

Earnings per share (EPS) are based on average shares outstanding during each year, 197,652,801 in 2010 and 197,035,301 in 2009, net of average treasury stock which amounted to 11,472,355 shares in both 2010 and 2009.

Diluted earnings per share is calculated taking into account new shares authorized but not yet issued.

RECORDATI S.P.A. AND SUBSIDIARIES CONSOLIDATED BALANCE SHEET AT 31 MARCH 2010

ASSETS

€ (thousands)	31 March 2010	31 December 2009
Non-current assets		
Property, plant and equipment	53,908	55,38
Intangible assets	110,022	96,51
Goodwill	306,228	303,65
Other investments	3,723	3,71
Other non-current assets	3,840	3,80
Deferred tax assets	19,380	21,79
Total non-current assets	497,101	484,85
Inventories	88,265	86,62
Trade receivables	142,302	132,62
Other receivables	18,723	22,99
Other current assets	4,764	2,60
Fair value of hedging derivatives (fair value hedge)	1,190	
Short-term financial investments, cash and cash equivalents	87,633	93,77
	342,877	338,62
Total current assets	342,077	330,02

RECORDATI S.P.A. AND SUBSIDIARIES CONSOLIDATED BALANCE SHEET AT 31 MARCH 2010

EQUITY AND LIABILITIES

E (thousands)	31 March 2010	31 December 200
hareholders' equity		
Share capital	26,141	26,14
Additional paid-in capital	83,719	83,71
Treasury stock	(59,103)	(59,10
Hedging reserve (cash flow hedge)	(5,293)	(4,04
Translation reserve	(2,269)	(6,17
Other reserves	25,432	25,02
Retained earnings	443,396	332,83
Net income for the year	29,974	110,56
Group shareholders' equity	541,997	508,96
Minority interest	19	1
Shareholders' equity	542,016	508,97
Ion-current liabilities		
Loans — due after one year	83,260	79,99
Staff leaving indemnities	19,556	19,89
Deferred tax liabilities	5,646	5,66
Other non-current liabilities	5,704	6,17
Total non-current liabilities	114,166	111,72
urrent liabilities		
Trade payables	89,057	81,75
Other payables	47,211	48,40
Tax liabilities	14,390	12,55
Other current liabilities	654	51
Provisions	19,071	21,97
Fair value of hedging derivatives (cash flow hedge)	5,293	4,04
Fair value of hedging derivatives (fair value hedge)	0	2,25
Loans – due within one year	1,816	2,41
Bank overdrafts and short-term loans	6,304	28,85
Total current liabilities	183,796	202,77
otal equity and liabilities	839,978	823,47

RECORDATI S.P.A. AND SUBSIDIARIES STATEMENT OF COMPREHENSIVE INCOME FOR THE PERIOD ENDED 31 MARCH 2010

€ (thousands)	First quarter 2010	First quarter 2009
Net income for the period	29,974	27,619
Gains/(losses) on cash flow hedges	(1,253)	(1,525)
Gains/(losses) on translation of foreign financial statements	3,909	64
Income and expense for the period recognized directly in equity	2,656	(1,461)
Comprehensive income for the period	32,630	26,158
Attributable to:		
Equity holders of the parent	32,630	26,157
Minority interests	0	1

RECORDATI S.P.A. AND SUBSIDIARIES CONSOLIDATED STATEMENT OF CHANGES IN GROUP SHAREHOLDERS' EQUITY

€ (thousands)	Share capital	Additional paid-in capital	Treasury stock	Hedging reserve	Translation reserve		Retained earnings	Net income for the period	Minority Interest	Total
Balance at 31 December 2008	26,063	81,320	(59,103)	(2,532)	(7,096)	25,733	280,920	100,424	13	445,742
Allocation of 2008 net income:										
- Retained earnings							100,424	(100,424)		
Increase in the reserve for share based payments						214				214
Comprehensive income for the year				(1,525)	64			27,618	1	26,158
Balance at 31 March 2009	26,063	81,320	(59,103)	(4,057)	(7,032)	25,947	381,344	27,618	14	472,114
Balance at 31 December 2009	26,141	83,719	(59,103)	(4,040)	(6,178)	25,025	332,836	110,560	19	508,979
Allocation of 2009 net income:										
- Retained earnings							110,560	(110,560)		
Increase in the reserve for share based payments						407				407
Comprehensive income for the year				(1,253)	3,909			29,974		32,630
Balance at 31 March 2010	26,141	83,719	(59,103)	(5,293)	(2,269)	25,432	443,396	29,974	19	542,016

RECORDATI S.P.A. AND SUBSIDIARIES CONSOLIDATED CASH FLOW STATEMENT FOR THE PERIOD ENDED 31 MARCH 2010

€ (thousands)	First quarter 2010	First quarter 2009
Operating activities		
Cash flow		
Net Income	29,974	27,619
Depreciation of property, plant and equipment	2,784	2,747
Amortization of intangible assets	3,851	4,837
Total cash flow	36,609	35,203
(Increase)/decrease in deferred tax assets	2,413	649
Increase/(decrease) in staff leaving indemnities	(339)	(235)
Increase/(decrease) in other non-current liabilities	(490)	(1,449)
	38,193	34,168
Changes in working capital		
Trade receivables	(9,681)	(11,693
Inventories	(1,638)	(4,840
Other receivables and other current assets	2,110	(596
Trade payables	7,306	(3,986
Tax liabilities	1,835	6,490
Other payables and other current liabilities	(1,058)	(3,686
Provisions	(2,907)	(200
Changes in working capital	(4,033)	(18,511)
Net cash from operating activities	34,160	15,657
Investing activities		
Net (investments)/disposals in property, plant and equipment	(1,311)	(1,301
Net (investments)/disposals in intangible assets	(17,361)	(166
Net (increase)/decrease in equity investments	0	(20,007)
Net (increase)/decrease in other equity investments	(7)	(
Net (increase)/decrease in other non-current receivables	(36)	(31)
Net cash used in investing activities	(18,715)	(21,505)
Financing activities		
Net financial position of acquired companies	0	1,680
Effect of application of IAS/IFRS	407	214
Re-payment of loans	(780)	(1,108
Change in translation reserve	1,334	1,552
Net cash from/(used in) financing activities	961	2,338
Changes in short-term financial position	16,406	(3,510
Short-term financial position at beginning of year *	64,923	4,107
Short-term financial position at end of period *	81,329	597

Includes cash and cash equivalents net of bank overdrafts and short-term loans
 Acquisition of Herbacos-Bofarma: Working capital (127), Cash and cash equivalents (1,680), Fixed assets (21,457), Deferred tax liabilities 780, Medium and long-term loans 2,477.

NOTES TO THE CONSOLIDATED FINANCIAL STATEMENTS FOR THE PERIOD ENDED 31 MARCH 2010

1. GENERAL

The consolidated financial statements at 31 March 2010 comprise Recordati S.p.A. (the Company) and subsidiaries controlled by the Company. The companies included in the consolidated accounts, the consolidation method applied, their percentage of ownership and a description of their activity are set out in attachment 1.

The first quarter 2010 consolidation perimeter remains unchanged.

These financial statements are presented in euro $(\ensuremath{\mathfrak{E}})$ and all amounts are rounded to the nearest thousand euro unless otherwise stated.

2. SUMMARY OF SIGNIFICANT ACCOUNTING POLICIES

The first quarter consolidated condensed financial statements were prepared in accordance with the IAS 34 requirements for interim reporting. The statements do not include the full information required for the annual financial statements and must therefore be read together with the annual report for the full year ended 31 December 2009, prepared in accordance with the International Financial Reporting Standards (IFRS), issued by the International Accounting Standards Board (IASB), and in compliance with the European Union's guidelines on the preparation of consolidated financial statements.

The preparation of the interim financial statements requires management to make estimates and assumptions that affect the reported amounts of revenues, expenses, assets, liabilities and disclosure of contingent assets and liabilities at the date of the interim financial statements. If in the future such estimates and assumptions, which are based on management's best judgment at the date of the interim financial statements, deviate from the actual circumstances, the original estimates and assumptions will be modified as appropriate in the period in which the circumstances change. Valuation exercises, in particular complex calculations such as those required to identify impairment loss, are carried out in depth only for the preparation of the year-end consolidated financial statements, except when there is an indication that an asset has suffered an impairment loss which would require an immediate estimate of the loss.

Disclosure of the net financial position and of events subsequent to the end of the period are included under the preceding management review.

3. REVENUE

Net revenue for the first quarter 2010 is € 185.9 million (€ 183.7 million in the same period of the preceding year) and can be broken down as follows:

€ (thousands)	First quarter 2010	First quarter 2009	Change 2010/2009
Net sales	178,132	179,019	(887)
Royalties	2,225	1,801	424
Up-front payments	3,583	815	2,768
Other revenue	1,916	2,052	(136)
Total revenue	185,856	183,687	2,169

4. OPERATING EXPENSES

Overall operating expenses in the first quarter 2010 are € 142.8 million, a decrease as compared to the € 143.1 million in the same period of the preceding year and are analyzed by function. Personnel costs are € 46.5 million and include a cost for stock options of € 0.4 million. Total depreciation and amortization charges are € 6.6 million,

down by € 1.0 million compared to the first quarter 2009.

The following table summarizes the main components of other income (expense) which comprises non-recurring events, operations and matters which are not often repeated in the ordinary course of business.

€ (thousands)	First quarter 2010	First quarter 2009	Change 2010/2009
Pay back AIFA (Italian Medicines Agency)	(892)	(1,178)	286
Personnel restructuring charges	0	(590)	590
Others	(6)	(51)	45
Total other income (expense), net	(898)	(1,819)	921

The pay back of € 0.9 million refers to the amount due to the Italian medicines agency (AIFA) in substitution for the 5% price reduction on selected products. This mechanism which was already applied during the last three years, was extended to 2010. The amount due is based on the sales of the selected products during 2009 and is spread equally over the year.

5. FINANCIAL INCOME AND EXPENSE

In the first quarter 2010 and in the same period of 2009 financial items record a net expense of \leq 0.8 million and \leq 1.5 million respectively which are comprised as follows:

€ (thousands)	First quarter 2010	First quarter 2009	Change 2010/2009
Exchange gains (losses)	181	(21)	202
Interest expense on loans	(949)	(1,034)	85
Net interest income (expense) on short-term financial position	122	(220)	342
Interest cost in respect of defined benefit plans	(134)	(176)	42
Change in fair value of hedging derivatives	3,447	2,224	1,223
Change in fair value of hedged item	(3,447)	(2,224)	(1,223)
Total financial income (expense), net	(780)	(1,451)	671

The reduction of net financial expense is mainly due to lower interest rates and to a more effective use of the liquidity available in foreign currency in some subsidiaries through short term loans issued to the parent.

The change in fair value of hedging derivatives refers to the measurement of the cross-currency interest rate swap covering

the series of long term senior unsecured notes privately placed in 2004 with the objective of eliminating the exchange risk linked to the *tranches* denominated in U.S. dollars and in pounds sterling. This amount is equivalent to the reduction in the fair value of the underlying debt as compared to its nominal value with a combined zero effect on the income statement as the transaction is perfectly hedged.

6. PROPERTY, PLANT AND EQUIPMENT

The composition and variation of property, plant and equipment are shown in the following table:

€ (thousands)	Land & buildings	Plant & machinery	Other equipment	Advances/ construction in progress	Total
Cost					
Balance at 31.12.09	39,445	158,724	41,440	5,234	244,843
Additions	21	415	148	633	1,217
Disposals	0	(26)	(26)	(4)	(56)
Other changes	225	1.859	281	(2,010)	355
Balance at 31.03.10	39,691	160,972	41,843	3,853	246,359
Accumulated depreciation					
Balance at 31.12.09	23,578	131,674	34,210	0	189,462
Additions	378	1,923	483	0	2,784
Disposals	0	(25)	(26)	0	(51)
Other changes	3	228	25	0	256
Balance at 31.03.10	23,959	133,800	34,692	0	192,451
Carrying amount at					
31 March 2010	15,732	27,172	7,151	3,853	53,908
31 December 2009	15,867	27,050	7,230	5,234	55,381

The additions during the period refer mainly to investments in the Italian plants and in the headquarters building.

7. INTANGIBLE ASSETS

The composition and variation of intangible assets are shown in the following table:

€ (thousands)	Patent rights and marketing authorizations	Distribution, license, trademark and similar rights	Other	Advance payments	Total
Cost					
Balance at 31.12.09	91,958	96,681	14,941	9,496	213,076
Additions	14,240	2,751	16	138	17,145
Disposals	(12)	(625)	0	0	(637)
Other changes	268	1,810	(7)	(1,794)	277
Balance at 31.03.10	106,454	100,617	14,950	7,840	229,861
Accumulated amortization					
Balance at 31.12.09	56,596	45,289	14,679	0	116,564
Additions	1,224	2,590	37	0	3,851
Disposals	(12)	(625)	0	0	(637)
Other changes	66	0	(5)	0	61
Balance at 31.03.10	57,874	47,254	14,711	0	119,839
Carrying amount at					
31 March 2010	48,580	53,363	239	7,840	110,022
31 December 2009	35,362	51,392	262	9,496	96,512

Additions during the period include € 14.0 million paid to Novartis for the acquisition of Lopresor® (metoprolol).

8. GOODWILL

Net goodwill at 31 March 2010, amounting to € 306.2 million, relates to the following acquisitions, which represent the same number of cash generating units:

- Doms Adrian/companies belonging to the Bouchara group/ FIC and FIC Médical: € 57.7 million;
- Merckle Recordati: € 48.8 million;
- Companies belonging to the Jaba group: € 32.8 million;
- the Orphan Europe group: € 110.6 million;
- Yeni Ilaç: € 41.8 million;
- Herbacos-Bofarma: € 14.5 million.

Goodwill related to Yeni Ilaç and to Herbacos-Bofarma is calculated in local currency and converted into Euro at the period-end exchange rate which resulted in an overall increase of € 2.6 million as compared to 31 December 2009.

In compliance with IFRS 3 goodwill is no longer amortized. Instead, it shall be tested for impairment on an annual basis or more frequently if specific events or circumstances indicate a possible loss of value. During the period no event or circumstance arose to indicate possible value loss related to any of the abovementioned items.

9. OTHER INVESTMENTS

During the period this line remained substantially unchanged and includes the holding in PureTech Ventures LLC (U.S.A.), an investment company specialized in start-up companies dedicated to new therapies, medical devices and new research technologies.

10. OTHER NON CURRENT ASSETS

Receivables included in non-current assets at 31 March 2010 are € 3.8 million and include the present value of the residual receivable (€ 2.8 million) related to the settlement

from Swedish Orphan which is due in two equal installments payable in 2011 and in 2012.

11. DEFERRED TAX ASSETS AND LIABILITIES

At 31 March 2010 deferred tax assets decrease by € 2.4 million as compared to those at 31 December 2009 while deferred tax liabilities remain substantially unchanged.

12. SHAREHOLDERS' EQUITY

Shareholders' Equity at 31 March 2010 is € 542.0 million, an increase of € 33.0 million compared to that at 31 December 2009 for the following reasons:

- net income for the period (increase of € 30.0 million)
- cost of stock option plans set-off directly in equity (increase of € 0.4 million)
- change in the fair value of hedging derivatives (decrease of € 1.3 million)
- translation adjustments (increase of € 3.9 million)

All consolidated companies are 100% owned except for the Italian subsidiary of Orphan Europe which is 99% owned, giving rise to a minority interest of € 19.0 thousand.

As at 31 March 2010 the Company has one stock option plan in place, the 2006-2009 plan, under which options were granted on four occasions, in favor of certain group employees. The strike price of the options is the average of the parent company's listed share price during the 30 days prior to the grant date. Stock options are vested over a period of four years. Options not exercised within the fifth year of the date of grant expire. Options may not be exercised if the employee leaves the company before they are vested.

Stock options outstanding at 31 March 2010 are analyzed in the following table.

€ (thousands)	Strike price (€)	Options outstanding at 1.1.2010	Options granted during 2010	Options exercised during 2010	Options cancelled or expired	Options outstanding at 31.03.2010
Date of grant						
6 April 2006	6.4975	1,865,000	-	0	(7,500)	1,857,500
29 October 2008	4.0730	3,790,000	-	0	(85,000)	3,705,000
11 February 2009	3.8940	220,000	-	0	0	220,000
27 October 2009	4.8700	4,065,000	-	0	(80,000)	3,985,000
Total		9,940,000	-	0	(172,500)	9,767,500

Stock option plans may be served by using shares held in treasury stock or by issuing new shares.

At 31 March 2010, 11,472,355 shares are held as treasury

stock, unchanged as compared to those at 31 December 2009. The overall purchase cost of the shares held in treasury stock is \leq 59.1 million with an average unit price of \leq 5.15.

13. LOANS

At 31 March 2010 medium and long-term loans, which include the measurement at fair value of the guaranteed senior notes issued and privately placed in 2004, are \in 85.1 million, an increase of \in 2.6 million compared to those at 31 December 2009. This change arises from reimbursements during the period (\in 0.8 million) and the change in fair value of the guaranteed senior notes issued and privately placed (increase of \in 3.4 million).

The note and guarantee agreement covering the guaranteed senior notes issued by Recordati S.A. (Luxembourg) includes covenants which require the maintenance of the following financial conditions by the Company:

- consolidated net worth at any time must not be less than
 the sum of € 170,0 million plus 25% of consolidated net
 earnings for each fiscal year starting from 2004;
- the ratio of consolidated net debt as of the last day of any fiscal quarter to EBITDA for the period of four fiscal quarters then ended must be less than 3.00 to 1.00;
- the ratio of EBIT to consolidated net interest expense for any period of four fiscal quarters must exceed 3.00 to 1.00.

At each quarter end starting 31 December 2004 the above conditions were amply fulfilled.

The series of guaranteed senior notes, issued at the end of

2004, comprises *tranches* in various currencies at fixed interest rates. The *tranches* denominated in currencies other than the Euro have been covered with a cross-currency interest rate swap effectively converting the whole debt into Euro at a variable interest rate equivalent to the Euribor 6 months rate plus a spread. The *tranches* denominated in Euro have been covered with an interest rate swap effectively converting the interest charges on the debt from fixed to variable at the same abovementioned conditions. The measurement at fair value of the swaps at 31 March 2010 generated an asset of € 1.2 million, an amount equivalent to the change in fair value of the underlying debt. This amount is recognized in the balance sheet as an increase of debt and under current assets as 'Fair value of hedging derivatives (*fair value hedge*)'.

The total amount of the notes was simultaneously covered with a further interest rate swap, qualifying as a cash flow hedge, to fix a range (which at 31 March 2010 is between 3.68% and 4.85%) within which the interest rate can fluctuate in order to optimize the cost of financing for the duration of the notes. The \in 5.3 million fair value of the cash flow hedge is recognized directly in equity and stated as a current liability (see Note 18).

The derivative instruments and the hedged items are linked and the Group does not intend to terminate or modify them independently from each other.

14. STAFF LEAVING INDEMNITIESI

The staff leaving indemnity fund at 31 March 2010 is of € 19.6 million, a decrease of € 0.3 million as compared to that at 31 December 2009.

15. OTHER NON-CURRENT LIABILITIES

Other non-current liabilities as at 31 March 2010 amount to \leqslant 5.7 million include:

- The residual liability due for the acquisition of Orphan Europe following the settlement with Swedish Orphan for a total amount of € 1,2 million, net of the € 0.1 million
- present value adjustment, due in two equal installments payable in 2011 and in 2012;
- the balance due to Amdipharm in 2011 for the acquisition of the marketing rights to TransAct[®] LAT for an amount of € 4.5 million.

16. CURRENT ASSETS

Inventories are \leqslant 88.3 million and increase by \leqslant 1.6 million over those stated at 31 December 2009.

The balance of trade receivables at 31 March 2010 is € 142.3 million and is stated net of a € 8.1 million provision for doubtful accounts which reflects the collection risk connected with certain customers and geographic areas.

Other receivables decrease by \leqslant 4.3 million compared to those at 31 December 2009 mainly due to the reduction of tax credits (\leqslant 2.9 million) and include the current installment due related to the Swedish Orphan settlement (\leqslant 1.5 million).

Other current assets are € 4.8 million and refer mainly to prepaid expenses.

17. CURRENT LIABILITIES

Trade payables, which include invoices to be received, are € 89.1 million.

Other payables decrease by \in 1.2 million compared to 31 December 2009, of which \in 0.5 million refer to the difference between the installment paid at the beginning of 2010 and that to be paid in 2011 of the price still to be paid for the

acquisition of FIC and FIC Médical. This caption also includes the \leqslant 0.9 million pay-back due to the Italian medicines agency (AIFA) (see Note 4).

Tax liabilities increase by \in 1.8 million mainly due to the provision for income tax for the period.

18. FAIR VALUE OF HEDGING DERIVATIVES (CASH FLOW HEDGE)

The measurement at fair value of the interest rate swaps covering the cash flows related to medium and long-term loans gave rise to a € 5.3 million liability at 31 March 2010. This amount represents the unrealized benefit of paying the current expected future rates instead

of the rates agreed. This amount refers entirely to the interest rate swap defining a collar which limits the fluctuation of the interest rates payable on the guaranteed senior notes issued by Recordati S.A. Chemical & Pharmaceutical Company.

19. SHORT-TERM FINANCIAL INVESTMENTS, CASH AND CASH EQUIVALENTS

Short term financial investments, cash and cash equivalents at 31 March 2010 are \in 87.6 million and comprise short term time deposits denominated mainly in Euro and Pounds sterling

which have maturities of three months or less and bank current accounts.

20. BANK OVERDRAFTS AND SHORT-TERM LOANS

Bank overdrafts and short-term loans are € 6.3 million, down by € 22.5 million compared to those at 31 December 2009. They are comprised mainly of current account overdrafts and temporary use of lines of credit. In April 2008 Recordati S.p.A. had finalized two financing agreements with Italian and international banks of high standing. The two contracts provide for two revolving lines of credit for a period of two

years and for an amount of € 50 million each. The interest rate agreed is the Euribor for the draw down period plus 40 basis points. These lines of credit include covenants which are in line with those already included in our current loan agreements. As at 31 March 2010 these lines of credit were not drawn down (at 31 December 2009 € 20.0 million were drawn down).

21. OPERATING SEGMENTS

The financial information reported by line of business and by geographical area, in compliance with IFRS 8 – *Operating segments*, is prepared using the same accounting principles and reporting standards used for the preparation and disclosure of the Group consolidated financial statements.

Following the acquisition of Orphan Europe two main business segments can be identified, the pharmaceutical segment and the orphan drugs segment. The following table shows financial information for these two business segments as at 31 March 2010 and includes comparative data.

€ (thousands)	Pharmaceutical segment*	Orphan drugs segment Non-allocated		Consolidated accounts
First quarter 2010				
Revenues	170,137	15,719	-	185,856
Expenses	(131,084)	(11,697)	-	(142,781)
Operating income	39,053	4,022	-	43,075
First quarter 2009				
Revenues	171,766	11,921	-	183,687
Expenses	(133,654)	(9,398)	-	(143,052)
Operating income	38,112	2,523	-	40,635

 $[\]ensuremath{^{\star}}$ Includes the pharmaceutical chemicals operations

€ (thousands)	Pharmaceutical segment*	Orphan drugs segment	Non-allocated**	Consolidated account
31 March 2010				
Non-current assets	374,010	119,368	3,723	497,10
Inventories	83,758	4,507	-	88,265
Trade payables	127,571	14,731	-	142,302
Other current assets	19,033	4,454	1,190	24,67
Short-term investments, cash and cash equivalents	-	-	87,633	87,633
Total assets	604,372	143,060	92,546	839,97
Non-current liabilities	28,912	1,994	83,260	114,16
Current liabilities	159,119	11,264	13,413	183,79
Total liabilities	188,031	13,258	96,673	297,96
Net capital employed	416,341	129,802		
31 March 2009				
Non-current assets	361,623	119,520	3,716	484,85
Inventories	81,907	4,720	-	86,62
Trade payables	120,469	12,152	-	132,62
Other current assets	16,909	8,688	-	25,59
Short-term investments, cash and cash equivalents	-	-	93,775	93,77
Total assets	580,908	145,080	97,491	823,47
Non-current liabilities	29,846	1,889	79,990	111,72
Current liabilities	154,147	11,060	37,568	202,77
Total liabilities	183,993	12,949	117,558	314,50
Net capital employed	396,915	132,131		

The pharmaceutical chemicals operations are considered part of the pharmaceutical segment as they are prevalently dedicated to the production of active ingredients for this business, both from a strategic and organizational point of view.

^{*} Includes the pharmaceutical chemicals operations.
** Non-allocated amounts include: other equity investments, short-term investments, cash and cash equivalents, loans, hedging instruments, bank overdrafts

22. LITIGATION AND CONTINGENT LIABILITIES

The parent company and some subsidiaries are party to certain legal actions, the outcomes of which are not expected to result in any significant liability.

In January 2001 certain savings shareholders, who said they owned in total about 1% of savings shares, contested the decision to convert the savings shares into ordinary shares adopted by the Special Savings Shareholders' Meeting on 26 October 2000 and by the Extraordinary Shareholders' Meeting on 25 October 2000, questioning the legitimacy of the "automatic" conversion provision. These shareholders also presented a motion to suspend the execution of the said decision, which however was rejected on 13 February 2001 by the competent court. On 13 April 2007 the court filed its decision rejecting the aforesaid shareholders' demands and sentencing them to settle all charges arising from the litigation. On 27 February 2008 the Company was summoned by the aforesaid shareholders who appealed against the judgment passed by the Milan court of first instance. The hearing of 17 June 2008 adjourned the case until 30 March 2010 for final pleadings. During said hearing the Court held that the case is ready for decision and granted the parties a term to submit the final briefs. The Company is firm in its belief that the conversion operation was perfectly legal as supported, not only by the positive judgment of the court of first instance, but also by the positive reaction of the market and the very high percent of shareholders opting for the conversion.

On 29 September 2006 the Company received a notice of tax assessment from the Internal Revenue Service stating certain additional taxes for the fiscal year 2003 in the amount of: corporate tax of \leqslant 2.3 million, IRAP of \leqslant 0.2 million and VAT of \leqslant 0.1 million and additional tax liabilities of \leqslant 2.6 million. The Company believes no amount is due and considers

the assessment flawed both from a legitimacy as well as a substantive point of view, and is supported in its position by professional opinion. An appeal was therefore filed with the Provincial Tax Commission of Milan. The first degree judgement before the Provincial Tax Commission was concluded partially in the Company's favour with decision n. 539/33/07 dated 11 October 2007, filed on 16 October 2007. An appeal was filed against that judgment with the Regional Tax Commission of Milan firstly by the Milan office of the Tax Authorities with notice served on 8 November 2008 and secondly by the Company with notice served on 7 January 2009. With a decision dated June 10, 2009 n. 139/32/09, filed on November 27, 2009 the Regional Tax Commission of Milan rejected the interlocutory appeal presented by the Parent Company and accepted the principal appeal of the Agenzia delle Entrate di Milano (Inland Revenue of Milan). On the basis of that decision, the claims included in the above mentioned tax assessment for the year 2003 have been essentially fully confirmed. The ruling for the next stage of litigation is currently being prepared for submission by the Parent Company.

A lawsuit is pending before the Frankfurt courts which was filed by Innova Pharma against Bayer Healthcare following the termination of the Octegra® license agreement, unilaterally decided by Bayer on the basis of a contractual interpretation which the company deems arbitrary. Innova Pharma, which considers the termination invalid, has taken legal action to obtain compensation for the damages incurred. The first hearing took place on 6 May 2009. A second hearing was held on 25 November 2009 for the examination of witnesses. The hearing planned to take place on 17 March 2010 was cancelled and a new hearing was scheduled for 30 June 2010 for further examination of witnesses.

RECORDATI S.P.A. AND SUBSIDIARIES SUBSIDIARIES INCLUDED IN THE CONSOLIDATED ACCOUNTS AT 31 MARCH 2010

ATTACHMENT 1.

Consolidated Companies	Head Office	Share Capital	Currency	Consolidation Method	
RECORDATI S.P.A. Development, production, marketing and sales of pharmaceuticals and pharmaceutical chemicals	ltaly	26,140,644.50	Euro	Line-by-line	
RECOFARMA S.R.L. Dormant, holds pharmaceutical marketing rights	Italy	1,258,400.00	Euro	Line-by-line	
INNOVA PHARMA S.P.A. Marketing and sales of pharmaceuticals	Italy	1,920,000.00	Euro	Line-by-line	
RECORDATI ESPAÑA S.L. Development, production, marketing and sales of pharmaceuticals	Spain	94,000,000.00	Euro	Line-by-line	
RECORDATI S.A. Chemical and Pharmaceutical Company Holding company	Luxembourg	68,000,000.00	Euro	Line-by-line	
BOUCHARA RECORDATI S.A.S. Development, production, marketing and sales of pharmaceuticals	France	4,600,000.00	Euro	Line-by-line	
RECORDATI PORTUGUESA LDA Dormant	Portugal	24,940.00	Euro	Line-by-line	
FARMARECORD LTDA Dormant, holds pharmaceutical marketing rights in Brazil	Brazil	166.00	BRL	Line-by-line	
RECORDATI CORPORATION Sales Agent for pharmaceutical chemicals	U.S.A.	11,979,138.00	USD	Line-by-line	
RECORDATI IRELAND LTD Development, production, marketing and sales of pharmaceuticals	Ireland	200,000.00	Euro	Line-by-line	
RECORDATI S.A. Dormant, holds pharmaceutical marketing rights	Switzerland	6,000,000.00	CHF	Line-by-line	
LABORATOIRES BOUCHARA RECORDATI S.A.S. Development, production, marketing and sales of pharmaceuticals	France	14,000,000.00	Euro	Line-by-line	
MERCKLE RECORDATI GmbH Marketing and sales of pharmaceuticals	Germany	268,939.53	Euro	Line-by-line	
RECORDATI PHARMACEUTICALS LTD Marketing and sales of pharmaceuticals	United Kingdom	15,000,000.00	GBP	Line-by-line	
RECORDATI HELLAS PHARMACEUTICALS S.A. Marketing and sales of pharmaceuticals	Greece	11,700,000.00	Euro	Line-by-line	
JABA RECORDATI S.A. Development, production, marketing and sales of pharmaceuticals	Portugal	2,000,000.00	Euro	Line-by-line	
JABAFARMA PRODUTOS FARMACÊUTICOS S.A. Development, production, marketing and sales of pharmaceuticals	Portugal	50,000.00	Euro	Line-by-line	
BONAFARMA PRODUTOS FARMACÊUTICOS S.A. Development, production, marketing and sales of pharmaceuticals	Portugal	50,000.00	Euro	Line-by-line	

				PE	RCENTAGE O	F OWNERSHIP					
Recordati S.p.A. (parent)	Recordati S.A. (Luxembourg)	Bouchara Recordati S.A.S.	Recordati España S.L.	Recordati Orphan Drugs S.A.S.	Orphan Europe Holding S.A.	Orphan Europe Operations S.A.S.	Orphan Europe S.A.R.L.	FIC S.A.S.	Herbacos- Bofarma s.r.o.	Yeni Ilaç A.S.	Total
100.00%											100.00%
100.00%											100.00%
90.00%	10.00%										100.00%
100.00%											100.00%
99.94%	0.06%										100.00%
98.00%	2.00%										100.00%
	100.00%										100.00%
	100.00%										100.00%
	100.00%										100.00%
	100.00%										100.00%
		100.00%									100.00%
			100.00%								100.00%
3.33%	96.67%										100.00%
0.81%	99.19%										100.00%
			100.00%								100.00%
			100.00%								100.00%
			100.00%								100.00%

Consolidated Companies	Head Office	Share Capital	Currency	Consolidation Method	
RECORDATI ORPHAN DRUGS S.A.S. Holding company	France	57,000,000.00	Euro	Line-by-line	
ORPHAN EUROPE HOLDING S.A. Holding company	France	1,701,260.00	Euro	Line-by-line	
ORPHAN EUROPE OPERATIONS S.A.S. Marketing and sales of pharmaceuticals	France	5,112,000.00	Euro	Line-by-line	
ORPHAN EUROPE SWITZERLAND GmbH Marketing and sales of pharmaceuticals	Switzerland	20,000.00	CHF	Line-by-line	
ORPHAN EUROPE MIDDLE EAST FZ LLC Marketing and sales of pharmaceuticals	United Arab Emirates	100,000.00	AED	Line-by-line	
ORPHAN EUROPE NORDIC A.B. Marketing and sales of pharmaceuticals	Sweden	100,000.00	SEK	Line-by-line	
ORPHAN EUROPE PORTUGAL LDA Marketing and sales of pharmaceuticals	Portugal	5,000.00	Euro	Line-by-line	
ORPHAN EUROPE S.A.R.L. Development, production, marketing and sales of pharmaceuticals	France	320,000.00	Euro	Line-by-line	
ORPHAN EUROPE UNITED KINGDOM LTD Marketing and sales of pharmaceuticals	United Kingdom	50,000.00	GBP	Line-by-line	
ORPHAN EUROPE GERMANY GmbH Marketing and sales of pharmaceuticals	Germany	25,564.69	Euro	Line-by-line	
ORPHAN EUROPE SPAIN S.L. Marketing and sales of pharmaceuticals	Spain	37,563.27	Euro	Line-by-line	
ORPHAN EUROPE ITALY S.R.L. Marketing and sales of pharmaceuticals	Italy	40,000.00	Euro	Line-by-line	
ORPHAN EUROPE BENELUX BVBA Marketing and sales of pharmaceuticals	Belgium	18,600.00	Euro	Line-by-line	
FIC S.A.S. Marketing and sales of pharmaceuticals	France	100,000.00	Euro	Line-by-line	
FIC MEDICAL S.A.R.L. Marketing and sales of pharmaceuticals	France	9,999.89	Euro	Line-by-line	
YENI RECORDATI ILAÇ Ve Hammaddeleri Sanayi Ve Ticaret A.S Development, production, marketing and sales of pharmaceuticals	Turkey	7,086,614.00	TRY	Line-by-line	
HERBACOS RECORDATI s.r.o. Marketing and sales of pharmaceuticals	Czech Republic	25,600,000.00	CZK	Line-by-line	
HB PHARM s.r.o. Marketing and sales of pharmaceuticals	Slovakia	33,193.92	Euro	Line-by-line	
RUSFIC LLC * Marketing and promotion of pharmaceuticals	Russian Federation	3,560,000.00	RUB	Line-by-line	
RECOFARMA ILAÇ Ve Hammaddeleri Sanayi Ve Ticaret L.S. * Marketing and sales of pharmaceuticals	Turkey	5,000.00	TRY	Line-by-line	

^{*} Established in 2009


				PE	RCENTAGE O	F OWNERSHIP					
Recordati S.p.A. (parent)	Recordati S.A. (Luxembourg)	Bouchara Recordati S.A.S.	Recordati España S.L.	Recordati Orphan Drugs S.A.S.	Orphan Europe Holding S.A.	Orphan Europe Operations S.A.S.	Orphan Europe S.A.R.L.	FIC S.A.S.	Herbacos Recordati s.r.o.	Yeni Recordati Ilaç A.S.	Total
	100.00%										100.00%
0.035%	0.035%			99.93%							100.00%
					100.00%						100.00%
						100.00%					100.00%
						100.00%					100.00%
						100.00%					100.00%
						100.00%					100.00%
						100.00%					100.00%
							100.00%				100.00%
							100.00%				100.00%
							100.00%				100.00%
							99.00%				99.00%
						99.46%	0.54%				100.00%
		100.00%									100.00%
								100.00%			100.00%
			100.00%								100.00%
	100.00%										100.00%
									100.00%		100.00%
		100.00%									100.00%
										100.00%	100.00%

RECORDATI S.P.A. AND SUBSIDIARIES DELCLARATION BY THE MANAGER RESPONSIBLE FOR PREPARING THE COMPANY'S FINANCIAL REPORTS

The manager responsible for preparing the company's financial reports Fritz Squindo declares, pursuant to paragraph 2 of Article 154-*bis* of the Consolidated Law on Finance, that the accounting information contained in this report corresponds to the document results, books and accounting records.

Milan, 6 may 2010

Signed by Fritz Squindo Manager responsible for preparing the Company's financial reports



RECORDATI

HEADQUARTERS

Via Matteo Civitali, 1 - 20148 Milano, Italy Ph +39 02 48787.1 - Fax +39 02 40 073 747

www.recordati.it

FOR FURTHER INFORMATION PLEASE CONTACT:

Investor Relations

Phone +39 02 48787.393 Fax +39 02 40074767 e-mail: inver@recordati.it